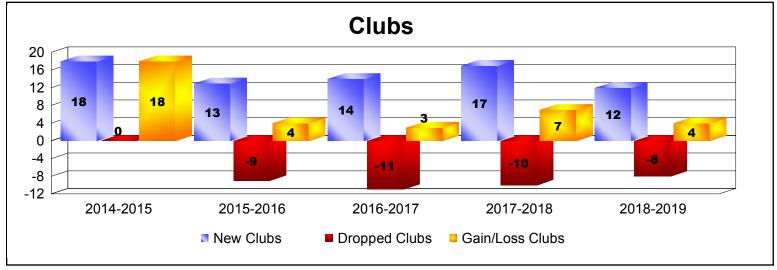
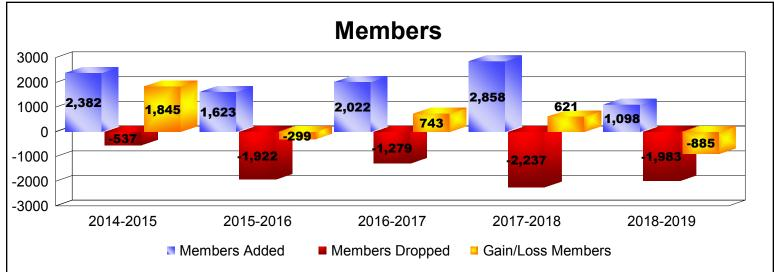
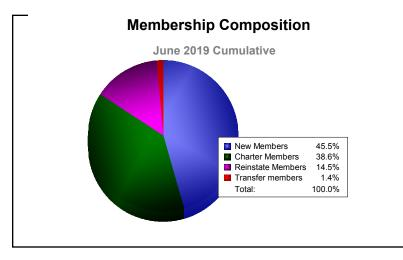
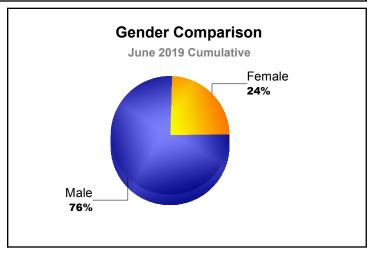
District 324B3 As of June 2019 Cumulative

Year	New Clubs	Dropped Clubs	Gain/ Loss Clubs	New Members	Charter Members	Reinstate Members	Transfer Members	Total Member Added	Total Members Dropped	Gain/ Loss Members
2014-2015	18	0	18	1587	579	183	33	2382	-537	1845
2015-2016	13	-9	4	991	436	150	46	1623	-1922	-299
2016-2017	14	-11	3	1502	365	125	30	2022	-1279	743
2017-2018	17	-10	7	1973	507	316	62	2858	-2237	621
2018-2019	12	-8	4	500	424	159	15	1098	-1983	-885
Average	15	-8	7	1311	462	187	37	1997	-1592	405









MBR0065 Page 1 of 1 10/3/2019 3:09:01PM